

# National Central Cooling Company PJSC

(DFM:TABREED)

**Q4 2017 and Full Year Earnings Presentation** 

31 January 2018

### **Disclaimer**



- These materials have been prepared by and are the sole responsibility of the National Central Cooling Company PJSC, 'Tabreed' (the "Company"). These materials have been prepared solely for your information and for use at the call/presentation to be made on 31 January, 2018. By attending the meeting/call where this presentation is made, or by reading the presentation slides, you agree to be bound by the following limitations
- These materials are confidential and may not be further distributed or passed on to any other person or published or reproduced, in whole or in part, by any medium or in any form for any purpose. The distribution of these materials in other jurisdictions may be restricted by law, and persons into whose possession this presentation comes should inform themselves about, and observe, any such restrictions
- These materials are for information purposes only and do not constitute a prospectus, offering memorandum or offering circular or an offer to sell any securities and are not intended to provide the basis for any credit or any third party evaluation of any securities or any offering of them and should not be considered as a recommendation that any investor should subscribe for or purchase any securities. The information contained herein has not been verified by the Company, its advisers or any other person and is subject to change without notice and past performance is not indicative of future results. The Company is under no obligation to update or keep current the information contained herein
- No person shall have any right of action (except in case of fraud) against the Company or any other person in relation to the accuracy or completeness of the information contained herein. Whilst the Company has taken all reasonable steps to ensure the accuracy of all information, the Company cannot accept liability for any inaccuracies or omissions. All the information is provided on an "as is" basis and without warranties, representations or conditions of any kind, either express or implied, and as such warranties, representation and conditions are hereby excluded to the maximum extent permitted by law
- The merits or suitability of any securities to any investor's particular situation should be independently determined by such investor. Any such determination should involve inter alia, an assessment of the legal, tax, accounting, regulatory, financial, credit and other related aspects of any securities

- No person is authorized to give any information or to make any representation not contained in and not consistent with these materials and, if given or made, such information or representation must not be relied upon as having been authorized by or on behalf of the Company
- These materials are not intended for publication or distribution to, or use by any person or entity in any jurisdiction or country where such distribution or use would be contrary to local law or regulation. The securities discussed in this presentation have not been and will not be registered under the U.S. Securities Act of 1933, as amended (the Securities Act) and may not be offered or sold except under an exemption from, or transaction not subject to, the registration requirements of the Securities Act. In particular, these materials are not intended for publication or distribution, except to certain persons in offshore transactions outside the United States in reliance on Regulation S under the Securities Act
- These materials contain information regarding the past performance of the Company and its subsidiaries. Such performance may not be representative of the entire performance of the Company and its subsidiaries. Past performance is neither a guide to future returns nor to the future performance of the Company and its subsidiaries
- These materials contain, or may be deemed to contain, forward-looking statements. By their nature, forward-looking statements involve risks and uncertainties because they relate to events and depend on circumstances that may or may not occur in the future. The future results of the Company may vary from the results expressed in, or implied by, the following forward looking statements, possibly to a material degree. Any investment in securities is subject to various risks, such risks should be carefully considered by prospective investors before they make any investment decisions. The directors disclaim any obligation to update their view of such risks and uncertainties or to publicly announce the result of any revision to the forward-looking statements made herein, except where it would be required to do so under applicable law

### **Agenda**



- 1. Introduction and Performance Highlights
- 2. Financial Results
- 3. Conclusion



# 1. Introduction and Performance Highlights

### **Performance Highlights**



### Financial Highlights: 2017 vs. 2016

#### **Total Revenue**

AED 1,399m

+9%



### **Chilled Water**

AED 1,317m

+13%



### **EBITDA**

**AED 628m** 

+8%

### **Net Profit**

AED 400m

+9%



**Proposed Dividend** 

8.0 fils

+1.5 fils

### Operational Highlights and Developments

Performance Highlights

- Capacity additions, higher consumption volumes and utility pass through resulted in continued strong Chilled Water revenue growth
- Announced 60k RT of capacity additions by end of 2018; 44k RT added during the 2017
- Revised capacity guidance to 65k RT to be added over 2018 and 2019

Dividend Policy

- Dividend of 8.0 fils per share, an increase of 1.5 fils over 2016. Reflects coupon savings on MCBs conversion
- · Target to grow dividend per share in line with growth of the business

Other Developments

- Mubadala converted all of its Mandatory Convertible Bonds (MCBs) and retained 42% equity interest
- Simultaneously, ENGIE a multinational energy leader acquired 40% of Tabreed
- Four new Board Members joined Tabreed's Board; Two experienced ex-ENGIE executives joined Tabreed management team as Chief Operating Officer and Chief Development Officer
- Tabreed stock was certified Shari'a compliant

Committed to adding value to shareholders – Proposed dividend of 8.0 fils, up from 6.5 fils in 2016

### **Tabreed at a Glance**



### One of the world's largest district cooling companies

72
plants in 5 countries



Approaching

1.1m RT

delivered to clients

Equivalent to cooling

109

towers the size of Burj Khalifa

### Environmentally responsible operations reducing green house gas emissions



### 1.53 billion kWh

annual reduction in energy consumption in the GCC through Tabreed's DC services in 2017

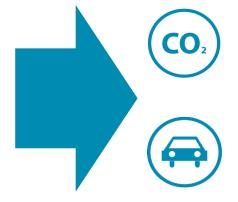




Enough energy to power

51,000

homes in the UAE every year



768,000 tons

annual elimination of CO<sub>2</sub> emissions



The equivalent of removing

153,600

cars from our streets every year

### Serving iconic projects across the region



Cleveland Clinic Abu Dhabi



Dubai Parks and Resorts



Dubai Metro



Sheikh Zayed Grand Mosque



**Etihad Towers** 



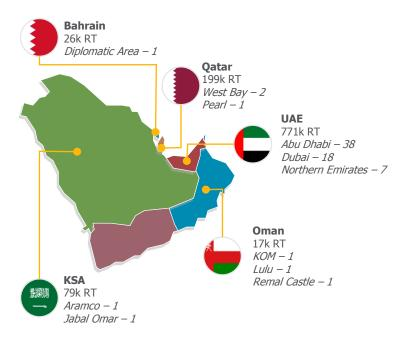
Jabal Omar Project

### **Regional Presence**



### The only publicly listed district cooling company in the world

- 5 GCC countries | 72 plants | 1.1m tons of cooling
- Uniform utility infrastructure model implemented across GCC
- Long term contracts underpinning stability of earnings and returns for shareholders



#### **National Central Cooling Company and its UAE investments**

- 59 consolidated plants, 4 held through associates and joint ventures
- Plants in 6 emirates of the UAE Abu Dhabi, Dubai, Ajman, RAK, Sharjah and Fujairah
- 771k RT delivered to clients including some of UAE's most prominent landmarks

Landmark Projects: Dubai Metro, Dubai Parks and Resorts, Sheikh Zayed Grand Mosque, Yas Island, Al Maryah Island

#### **Qatar District Cooling Company (Tabreed 44%)**

- Joint Venture with United Development Company
- Owns and operates the world's largest DC plant on The Pearl with connected capacity of 112k RT
- Also owns and operates 2 DC plants and a concession in Qatar's West Bay (87k RT)

Landmark Projects: The Pearl – Qatar, West Bay

#### **Saudi Tabreed District Cooling Company (Tabreed 25%)**

- Partnership with ACWA Holding and others
- Owns and operates first significant DC plant in KSA Saudi Aramco (34k RT)
- Also owns and operates a DC plant in the Holy City of Mecca for Jabal Omar Development Co. (45k RT)
- Operates the DC plant servicing the landmark King Abdulla Financial District (KAFD) development (50k RT)

Landmark Projects: Saudi Aramco, Jabal Omar Development

#### **Bahrain District Cooling Company (Tabreed 90%)**

- Owns and operates 1 DC plant (26k RT)
- Plant runs using sea water to provide cooling to the most prestigious developments in Bahrain

Landmark Projects: Reef Island, Financial Harbour, World Trade Centre

#### **Tabreed Oman (Tabreed 60%)**

- A partnership between Tabreed and prominent Omani pension funds
- Owns and operates 3 plants serving Knowledge Oasis Muscat, Oman Avenues Mall and Remal Castle

Landmark Projects: Knowledge Oasis Muscat and Oman Avenues Mall

### **Connected Capacity**



- Tabreed previously announced 60k RT of capacity additions across the GCC by end of 2018
- Of this, 44k RT of new capacity already added during full year 2017
- Revised capacity guidance of 65k RT to be added in 2018 and 2019

Consolidated	Q4 2016	Q1 2017	Q2 2017	Q3 2017	Q4 2017
UAE	657	661	667	668	668
Bahrain	23	23	26	26	26
Oman	14	14	16	17	17
Total Consolidated	694	698	709	711	712

Equity Accounted	Q4 2016	Q1 2017	Q2 2017	Q3 2017	Q4 2017
UAE	89	101	103	103	103
Qatar	188	192	196	196	199
KSA	77	77	77	77	79
<b>Total Equity Accounted</b>	354	370	375	375	381

<u>.</u>					
Total	1,048	1,068	1,084	1,087	1,092

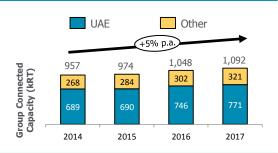
Target for 2017 and 2018: 60k RT Added during 2017: 44k RT

### **2017 Headline Performance**



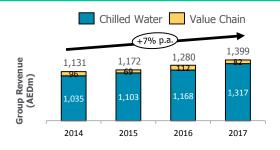
Long-term contracts with credit worthy customers

- Providing almost 1.1m RT of cooling across GCC growing 5% annually since 2014
- Long term contracts (~25 years) mean over 95% of contracted capacity locked in for at least the next 10 years
- Approaching 50% of UAE capacity contracted with Government customers



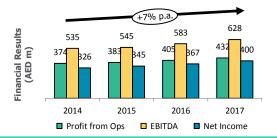
Revenue growth from existing and new business

- Total Group Revenue up 9% in 2017, reaching AED 1,399m, driven by new capacity additions, utility pass through and CPI; 7% CAGR since 2014
- Utility business model leads to steady increases in revenue and profitability from existing customers



Solid financial performance

- Predictability in earnings driven by capacity charge
- Net income and EBITDA have grown at 7% and 6% annually since 2014



Value to shareholders

- EBITDA margin of 45% and sustained over recent years
- EPS up 9% during 2017 driven by chilled water business
- Proposed dividend of 8.0 fils, up from 6.5 fils in 2016





# 2. Financial Results

### **2017 Income Statement**



Consolidated Financials (AED m)	2017	2016	Variance	%
Revenue	1,399	1,280	120	9%
Chilled water revenue (94%)	1,317	1,168	149	13%
Value chain businesses (6%)	82	112	-30	-27%
Operating cost	(772)	(682)	-90	13%
Gross Profit	628	598	<i>30</i>	5%
Gross profit margin	45%	47%		
Administrative and other expenses	(196)	(193)	-3	2%
Profit from Operations	432	405	27	7%
Operating profit margin	31%	32%		
Net finance costs	(161)	(156)	-6	4%
Other gains and losses	2	5	-3	-53%
Share of results of associates and joint ventures	129	117	12	10%
Income attributable to non-controlling interests	(2)	(4)	3	-61%
Net Profit	400	367	<i>33</i>	<i>9</i> %
Net profit margin	29%	29%		
EBITDA	628	583	45	<i>8</i> %
EBITDA margin	45%	46%		

### **Key Observations**

- Total Revenue growth of 9% driven by Chilled Water (+13%) capacity additions, consumption volume growth, CPI, and utility pass through
- Higher finance costs primarily reflect increase in EIBOR rates and full year impact of project financing for Dubai Parks and Nation Towers
- Associates and JVs continue to perform well with a 10% increase in share of results

Strong Chilled Water business driving overall performance; Stable utility infrastructure model with EBITDA margins of 45%

### **2017 Financial Position**



Consolidated Financials (AED m)	Dec 31, 2017	Dec 31, 2016	Variance	%
Fixed Assets	6,874	6,977	(103)	-1%
Associates and Joint Ventures	826	826	0	0%
Accounts Receivable	517	409	108	26%
Cash and Short Term Deposits	418	390	28	7%
Other Assets	61	60	1	0%
Total Assets	8,696	8,661	34	0%
Equity and Reserves	4,797	2,666	2,131	80%
Mandatory Convertible Bonds – equity portion	-	1,772	(1,772)	-100%
Debt	3,169	3,424	(255)	-7%
Other Liabilities	730	799	(69)	-9%
Total Liabilities and Equity	8,696	8,661	34	0%

## **Key Observations**

- Increase in accounts receivables primarily due to short term timing delays in customer collection
- Increase in equity reflects the conversion of Mandatory Convertible Bonds (MCBs)
- Lower Debt primarily due to MCBs conversion

Robust Balance Sheet optimally positions Tabreed to capitalize on future growth opportunities

### **2017 Cash Flow Statement**



Consolidated Financials (AED m)	2017	2016	Variance	%
Profit from Operations	432	405	<i>27</i>	7%
Finance lease amortization	56	48	7	15%
Depreciation	140	129	11	8%
Working Capital and Other adjustments	(73)	(30)	(43)	146%
Net cash flows from Operating Activities	555	554	2	0%
Capital expenditure incurred	(198)	(196)	(2)	1%
Investments in JVs	-	(92)	92	-100%
Dividends and interest income received	123	76	46	61%
Proceeds from land sale in Oman	-	11	(11)	-100%
Net cash flows from Investing Activities	(74)	(200)	126	-63%
Loans drawn down and principal repayments (net)	(67)	217	(283)	-131%
Interest payments	(144)	(122)	(22)	18%
MCB cash coupon paid	(43)	(86)	43	-50%
Others	(199)	(166)	(33)	20%
Net cash flows from Financing Activities	(453)	(157)	(295)	188%
Net Movement in Cash and Cash Equivalents	28	197	(169)	-86%
Cash and Cash Equivalents at the start of the period	390	193	197	102%
Cash and Cash Equivalents at 31 December	418	390	28	7%

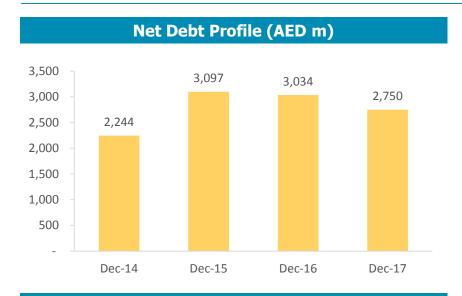
### **Key Observations**

- Operating cash generation remains strong due to higher profitability
- Capital expenditure included AED 100m paid to ICT for the acquisition of Nation Towers plant
- Higher interest payments due to increase in EIBOR rates and full year impact of project financing for Dubai Parks and Nation Towers
- Healthy cash balance of AED 418m at the end of 2017

Strong cash flow generation from long term price certain contracts enabling investment in growth

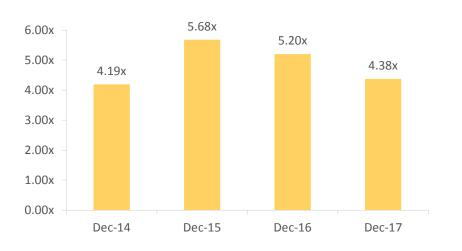
### **Debt Portfolio**



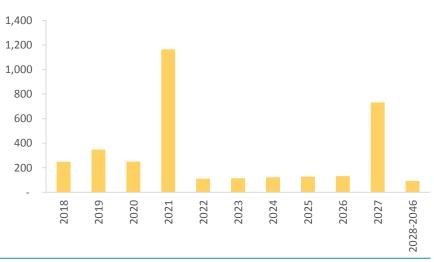


- Conservative leverage profile with current gearing of 40% (debt to debt + equity)
- 95% of debt is denominated in AED, with the balance in USD and OMR, in line with cash flow generation profile
- Target hedging range of 50-75%
  - Currently 57% of the total debt is hedged into fixed rate





### **Debt Maturity Profile (AED m)**





# 3. Conclusion

### **Unique GCC-wide Infrastructure Assets Company**



### Why District Cooling?

- District Cooling is a critical part of the growing GCC infrastructure
- District Cooling is 50% more efficient in consuming electricity than conventional cooling reducing energy consumption, carbon footprint, and state subsidies while also being 16% cheaper for the customer

### Why Tabreed?

- One of the largest district cooling companies in the world with experienced management team
- 20 years of excellent operational performance, on-time delivery of projects and expertise in financing DC assets
- Relationships with Government and key real estate developers across the region
- A strong shareholder base with Mubadala and ENGIE providing support to operations and growth
- · Shari'a complaint status to Tabreed stock could potentially enhance liquidity and shareholder base

### Robust Financial Results

- · Sustainable, stable and predictable results, low operating risk business model with strong margins
- Net income and EBITDA growth of 7% and 6% annually since 2014, driven by capacity additions and CPI pass through
- Stable utility infrastructure business model enables consistent YTD performance with ~45% EBITDA margins

# Seeking and investing in opportunities across GCC

- Focus on stable Chilled Water leading to enhanced value from existing plants and increasing operational efficiencies
- Seeking and investing in organic and inorganic projects across the GCC
- · De-risking projects by using "take or pay" fixed date contracts and ring-fenced project financing

# Track record of delivering capacity growth

- 131k RT capacity added since 2014
- 60k RT of signed up capacity additions expected by the end of 2018, 44k RT delivered in 2017
- Regional footprint allows access to varied growth opportunities
- · Operational track record, customer relationships and financial strength to benefit from growth in the region

### **Contact Us**



### **Saket Somani**Churchgate Partners

**Tel**: +971 4 3132432

**Email**: Tabreed@churchgatepartners.com

Richard RoseRachel EmmettLeila Al MarashiVP - FinanceSr. Manager - Treasury & IRVP - Corporate Communications

77 – Finance Si. Manager – Treasury & IK VP – Corporate Communications

**Tel**: +971 2 2020400 **Tel**: +971 2 2020433 **Tel**: +971 2 2020399

### Management looks forward to engaging with shareholders and investors at the following events

EFG - The 14<sup>th</sup> Annual One on One Conference, Dubai

First quarter earnings call

Second quarter earnings call

Third quarter earnings call

**Arqaam Investors Conference** 

5 March - 7 March 2018

End of April 2018

End of July 2018

End of October 2018

November 2018



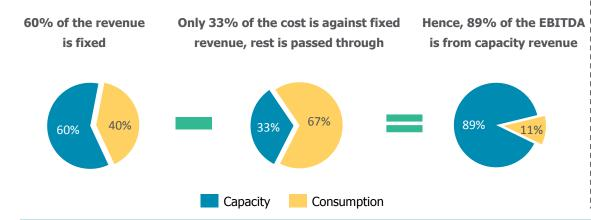
**Appendices** 

# **Stable Core Business Model Delivering Consistent Performance**



### **2017 Profit Statement (% of revenue)**

Chilled Water	Capacity (fixed)	Consumption (variable)	Total
Revenue, net of amortization	60	40	100
Utility Costs		(35)	(35)
Plant operation & maintenance	(11)		(11)
Depreciation	(9)		(9)
Gross Profit	40	5	45
Corporate overheads	(13)		(13)
<b>Profit from Operations</b>	27	5	32
Add: Depreciation & amortisation	14		14
EBITDA	42	5	47
EBITDA Margin	69%	13%	47%



### **Billing structure and profitability**

- Tabreed bills customers for capacity (fixed) charges and consumption (variable) charges
- Capacity charges reflect the cooling capacity (in RT) reserved for the customer and are generally fixed, subject to escalation based on country CPI every year
- Consumption charges recover the cost of cooling consumed.
   Contractually, any change in variable cost is generally passed through to the customers
- Tabreed's EBITDA is driven by capacity charges allowing recovery of plant operation cost, corporate overheads and providing a strong return on capital invested