



Q1 2015 Results Presentation

## Disclaimer



- These materials have been prepared by and are the sole responsibility of the National Central Cooling Company PJSC, 'Tabreed' (the "Company"). These materials have been prepared solely for your information and for use at the presentation to be made on 29 April 2015. By attending the meeting where this presentation is made, or by reading the presentation slides, you agree to be bound by the following limitations
- These materials are confidential and may not be further distributed or passed on to any other person or published or reproduced, in whole or in part, by any medium or in any form for any purpose. The distribution of these materials in other jurisdictions may be restricted by law, and persons into whose possession this presentation comes should inform themselves about, and observe, any such restrictions
- These materials are for information purposes only and do not constitute a prospectus, offering memorandum or offering circular or an offer to sell any securities and are not intended to provide the basis for any credit or any third party evaluation of any securities or any offering of them and should not be considered as a recommendation that any investor should subscribe for or purchase any securities. The information contained herein has not been verified by the Company, its advisers or any other person and is subject to change without notice and past performance is not indicative of future results. The Company is under no obligation to update or keep current the information contained herein
- No person shall have any right of action (except in case of fraud) against the Company or any other person in relation to the accuracy or completeness of the information contained herein. Whilst the Company has taken all reasonable steps to ensure the accuracy of all information, the Company cannot accept liability for any inaccuracies or omissions. All the information is provided on an "as is" basis and without warranties, representations or conditions of any kind, either express or implied, and as such warranties, representation and conditions are hereby excluded to the maximum extent permitted by law
- The merits or suitability of any securities to any investor's particular situation should be independently determined by such investor. Any such determination should involve inter alia, an assessment of the legal, tax, accounting, regulatory, financial, credit and other related aspects of any securities
- No person is authorized to give any information or to make any representation not contained in and not consistent with these materials and, if given or made, such information or representation must not be relied upon as having been authorized by or on behalf of the Company
- These materials are not intended for publication or distribution to, or use by any person or entity in any jurisdiction or country where such distribution or use would be contrary to local law or regulation. The securities discussed in this presentation have not been and will not be registered under the U.S. Securities Act of 1933, as amended (the Securities Act) and may not be offered or sold except under an exemption from, or transaction not subject to, the registration requirements of the Securities Act. In particular, these materials are not intended for publication or distribution, except to certain persons in offshore transactions outside the United States in reliance on Regulation S under the Securities Act
- These materials contain information regarding the past performance of the Company and its subsidiaries. Such performance may not be representative of the entire performance of the Company and its subsidiaries. Past performance is neither a guide to future returns nor to the future performance of the Company and its subsidiaries
- These materials contain, or may be deemed to contain, forward-looking statements. By their nature, forward-looking statements involve risks and uncertainties because they relate to events and depend on circumstances that may or may not occur in the future. The future results of the Company may vary from the results expressed in, or implied by, the following forward looking statements, possibly to a material degree. Any investment in securities is subject to various risks, such risks should be carefully considered by prospective investors before they make any investment decisions. The directors disclaim any obligation to update their view of such risks and uncertainties or to publicly announce the result of any revision to the forward-looking statements made herein, except where it would be required to do so under applicable law

# Agenda



1. Introduction and Operational Highlights

Jasim Thabet, CEO

2. Financial Results

**Steve Ridlington, CEO** 

3. Conclusion

**Jasim Thabet, CEO** 



## Steve Ridlington



- Steve Ridlington is Tabreed's newly appointed Chief Financial Officer, a position he previously held between 2009 2011.
- Steve led the company through its AED 3 billion recapitalization
- Before re-joining Tabreed in February 2015, Steve was the CFO for London-based Buried Hill, a private upstream oil and gas exploration company.
- He worked for BP for 17 years in various leadership capacities
- Steve has been a member of the Association of Corporate Treasurers since 1992.
- He graduated with honours in Mathematics and Economics from the University of Sussex, and holds a Masters of Philosophy, Economics with Mathematics from the University of Oxford.



# Three-pillar strategy



### **OUR VISION**

As an integral part of the region's growth, Tabreed will be the leading utility company, delivering and operating district cooling infrastructure, while creating sustainable value for our shareholders as we maintain the comfort of the communities we serve.



2



## EFFICIENT AND ENVIRONMENT FRIENDLY OPERATION

We harness the most efficient technology and utilize our extensive experience to deliver reliable and energy efficient cooling solutions that are environmentally friendly

#### SHAREHOLDER RETURNS

Generate sustainable long-term returns for our stakeholders

#### **BE A REGIONAL LEADER**

As the region's preferred provider of cooling solutions, we focus on our customers' needs and deliver comfort, value and service to all the communities we serve.



## Achievements at a glance



### One of the World's Largest District Cooling Companies

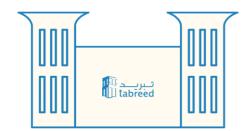
**Iconic Projects** 

69 Plants in the GCC

...delivering 950,000 RT

...equivalent to cooling 96 250,000 RT growth in Burj Khalifa towers connections since 2012















### **High Contributor to Environmental Savings**

#### **Energy Efficiency**

### 1.27 billion kWh

Yearly reduction in by using our energon friendlier cooling s

Yearly reduction in energy consumption in the GCC by using our energy-efficient and environmentally-friendlier cooling services

### **Elimination of**



600,000 tons

Yearly elimination of CO<sub>2</sub>









42,000



Enough energy to power up to 42,000 homes in the UAE every year

116,000



The equivalent of removing 116,000 cars from our roads every year











## **Headline Performance**



# Long-term stable customer base

- 43% of UAE capacity contracted to UAE Government clients
- 11% annual growth in connected capacity since 2012
- 130 kRT increase in UAE capacity contracted since 2012

## Core Business Growth

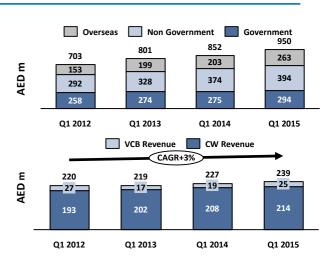
- 5% increase in Group Revenue over prior year, up to AED 239m
- 90% of Group Revenue is from Chilled Water business

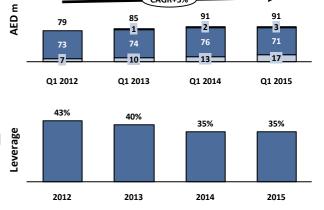
# Strong operating performance

- 5% annual increase in Profit from Operations since 2012
- Stable earnings, as expected from a utility business
- Cost efficiencies and economies of scale increase income margin
- Achieved 2 million man- hours without any Lost Time Injury (LTI), achieving a significant HSE milestone.

# Improving leverage ratios

- Completed re-financing in December 2014 with lower margins and longer tenor
- 21% reduction in leverage since 2012





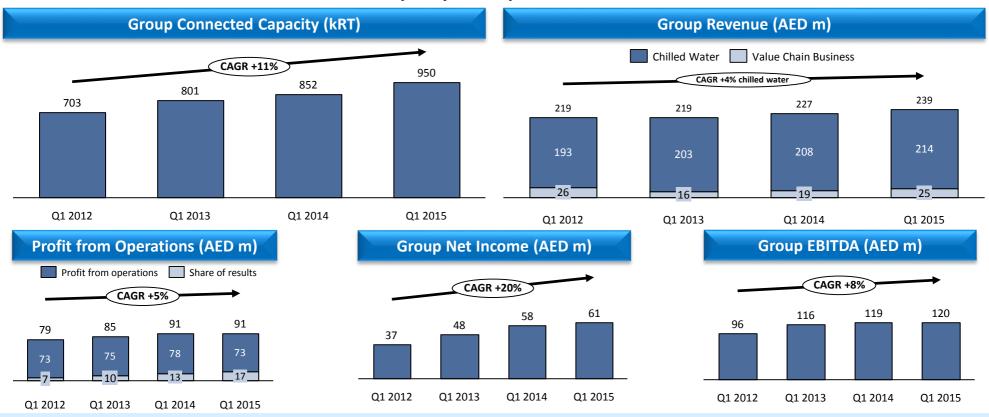
Stable utility infrastructure business with strong cash flow to continue delivering growth



## Performance Highlights



Over the last 4 years Tabreed has delivered consistent growth in earnings on the back of sustained growth in connected capacity and top line revenues



Consistent and sustainable results, as expected from a utility infrastructure business with over 50% dividend payout for the past three years placing Tabreed in Top10 of DFM companies



# Regional Presence in GCC



				<b>CONNECTED CAPACITY</b>	
		PLANTS	OWNERSHIP	Q1 '14	Q1 '15
QATAR		3	44%	150 kRT	168 kRT
KSA	WIND THE PROPERTY OF THE PROPE	2	25%	27 kRT	63 kRT
BAHRAIN	TO THE REAL PROPERTY OF THE PARTY OF THE PAR	1	90.3%	21 kRT	22 kRT
OMAN		2	60%	5 kRT	10 kRT

Tabreed has presence across GCC and the investments contribute positively to the Group's bottom line led by Qatar Cool and Tabreed Saudi



# Financial Highlights – Income Statement tabreed



Unaudited Consolidated Financials (AED m)	Q1 2015	Q1 2014	Variance	%
Revenue	239.4	227.2	12.2	5%
Chilled water revenue (90%)	214.4	208.2	6.2	3%
Value chain businesses (10%)	25.0	19.0	6.0	32%
Operating cost	(116.9)	(108.2)	(8.7)	8%
Gross Profit	122.6	119.0	3.5	3%
Gross profit margin	51%	52%		
Administrative and other expenses	(49.1)	(40.7)	(8.4)	21%
Profit from Operations	73.5	78.3	(4.8)	-6%
Operating profit margin	31%	34%		
Net finance costs	(29.4)	(32.7)	3.3	-10%
Share of results of associates and joint ventures	17.3	12.8	4.5	35%
Net Profit	62.2	58.7	3.4	6%
Net profit margin	26%	26%		
EBITDA	119.7	118.6	1.1	1%
EBITDA margin	50%	52%		

**Comments** 

- 5% increase in revenues and 6% increase in net income, mainly reflects chilled water performance
- Rise in admin and other expenses reflects increase in headcount
- Reduction in finance costs reflects impact of refinancing and lower Eibor
- Increase in Associate results mainly reflects Qatar Cool new connections

Transformation into a utility infrastructure business enables consistent performance with gross profit and EBITDA margins over 50%

# Financial Highlights – Financial Position



Unaudited Consolidated Financials (AED m)	Mar 2015	Dec 2014	Variance	%
Fixed Assets	6,784.9	6,679.4	105.5	2%
Associates and Joint Ventures	661.3	650.9	10.3	2%
Accounts Receivable	392.2	466.8	(74.6)	-16%
Cash and Short Term Deposits	407.4	417.9	(10.5)	-3%
Other Assets	122.0	119.7	2.3	2%
Total Assets	8,367.7	8,334.8	32.9	0%
Equity and Reserves	2,348.1	2,480.4	(132.3)	-5%
Mandatory Convertible Bonds – equity portion	2,450.2	2,450.2	-	-
Debt	2,635.6	2,661.7	(26.1)	-1%
Other Liabilities	933.8	742.5	191.3	26%
Total Liabilities and Equity	8,367.7	8,334.8	32.9	0%

Comments

- Growth in fixed assets represents continuing progress on new projects including Meraas
- Equity reduction reflects shareholder approval to pay 5 fils dividend in respect of 2014, equivalent to AED 173m. This resulted in an increase in other liabilities as the dividend was paid on 12 April 2015.

### Balance sheet continues to show strength and positions us well for further growth



## Financial Highlights – Cash flows



Unaudited Consolidated Financials (AED m)	Q1 2015	Q1 2014	Variance	%
EBITDA for the period	119.7	118.6	1.1	1%
Finance Income relating to Finance Lease receivable	(46.8)	(30.4)	(16.4)	54%
Lease Rentals received	61.4	35.9	25.5	71%
Working Capital Adjustments	(9.0)	9.5	(18.5)	-194%
Other adjustments	(21.0)	(9.2)	(11.8)	128%
Net Cashflows from Operating Activities	104.4	124.5	(20.1)	-16%
Investing Activities	(262.1)	(10.1)	(252.1)	2504%
Financing Activities	(55.4)	(52.1)	(3.3)	6%
Net Movement in Cash and Cash Equivalents	(213.2)	62.3	(275.5)	-442%
Cash and Cash Equivalents at 1 Jan	417.9	670.4	(252.5)	-38%
Cash and Cash Equivalents at 31 March	204.8	732.7	(527.9)	-72%

Comments

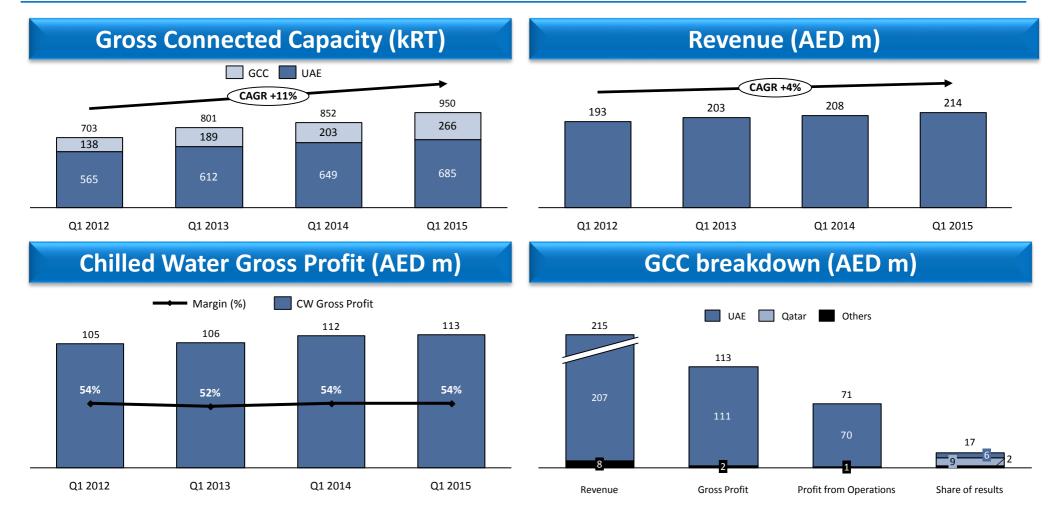
- Operating cash over AED 100m, down on 1Q due mainly to customer payment slipping into April
- Investment activities reflects AED 203m term deposits with banks and AED 60m of capex incurred on expansion projects

### Balance sheet continues to show strength and positions us well for further growth



## Q1 Chilled Water Performance





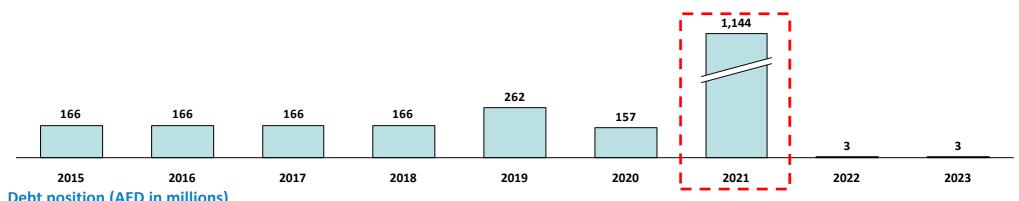
UAE is the foundation for consistent performance with exciting opportunities in GCC to materialize



# **Debt Maturity Profile**



## **Debt repayments (AED in millions)**



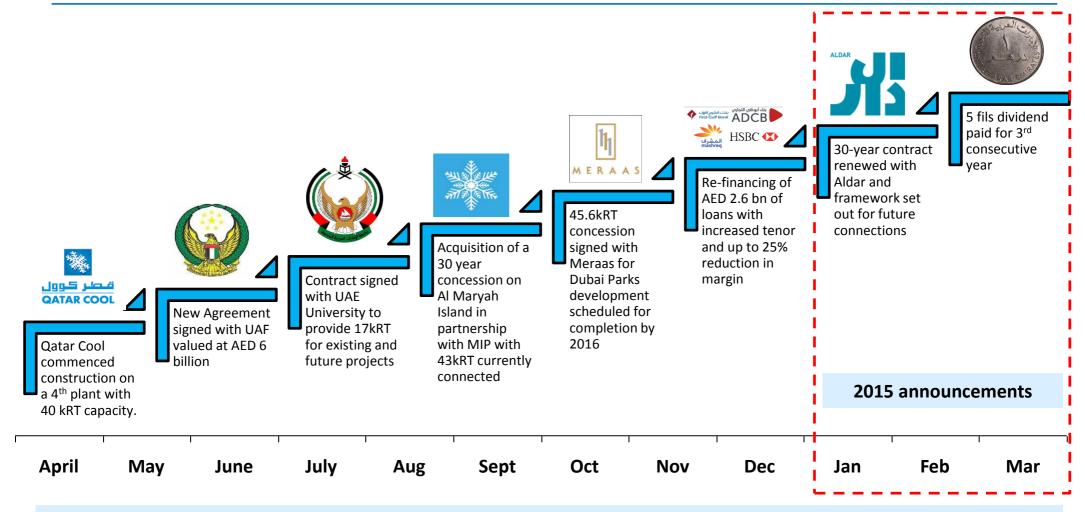
Borrower	Туре	Amount (AED m)	Undrawn amount (AED m)
Tabreed	Term loan	2,065	-
Tabreed	Revolver	-	450
Bahrain District Cooling Company	Term loan	140	-
Tabreed Oman	Term loan	29	8
Total debt		2,234	
Less: Cash and cash equivalents		(407)	
Net debt		1,827	

Tabreed refinanced its debt in December 2014 which resulted in lower margins leading to lower finance cost and also included a 2 year tenor extension. Next major debt maturity is in 2021, repayment of the refinanced facilities.



## **Key Announcements**





Tabreed has achieved significant business and investors objectives in the past 12 months



## Summary



# Why District Cooling?

- Providing critical cooling infrastructure at 50% less energy consumption and carbon footprint
- District Cooling is 16% cheaper than conventional cooling on a lifecycle basis

### Why Tabreed?

- Tabreed is the largest utility infrastructure business offering cooling services in the Middle East
- Proven track record in its operations and the industry leading in-house O&M team

## Robust Financial Results

- 20% annual growth in net income since 2012, Q1 2015 net income attributable to parent up by 5%.
- Strong and stable cash flows with 8% annual growth in EBITDA since 2012 enabling reduction in leverage to 35%

# Core Business Focus Delivering Value

• Cash dividend 5 fils per share paid consecutively for 3 years, representing more than 50% payout

### **Delivering growth**

- Well positioned to capitalize on future growth opportunities as evidenced by:
  - Construction of a new plant in Qatar in June 2014
  - Acquisition of Maryah Island concession in July 2014
  - Commencement of construction on Meraas plant in September 2014
  - Expansion of plant in Saudia in Q1 2015





# Q & A



## **Contact Details**



For further information, please contact:

## **Faisal Tahir Bhatti**

Senior Analyst

**Tel**: +971 2 6455007; Ext: 483

Email: Fbhatti@tabreed.ae

## **Salam Kitmitto**

**Director of Communications** 

**Tel**: +971 2 6455007; Ext: 692

Email: Skitmitto@tabreed.ae

