

National Central Cooling Company PJSC (DFM: TABREED)

Q1 2021 Earnings Presentation

Disclaimer

- These materials have been prepared by and are the sole responsibility of the National Central Cooling Company PJSC, 'Tabreed' (the "Company"). These materials have been prepared solely for your information and for use at the quarterly earnings call. By attending the meeting/call where this presentation is made, or by reading the presentation slides, you agree to be bound by the following limitations
- These materials are confidential and may not be further distributed or passed on to any other person or published or reproduced, in whole or in part, by any medium or in any form for any purpose. The distribution of these materials in other jurisdictions may be restricted by law, and persons into whose possession this presentation comes should inform themselves about, and observe, any such restrictions
- These materials are for information purposes only and do not constitute a prospectus, offering memorandum or offering circular or an offer to sell any securities and are not intended to provide the basis for any credit or any third party evaluation of any securities or any offering of them and should not be considered as a recommendation that any investor should subscribe for or purchase any securities. The information contained herein has not been verified by the Company, its advisers or any other person and is subject to change without notice and past performance is not indicative of future results. The Company is under no obligation to update or keep current the information contained herein
- No person shall have any right of action (except in case of fraud) against the Company or any other person in relation to the accuracy or completeness of the information contained herein. Whilst the Company has taken all reasonable steps to ensure the accuracy of all information, the Company cannot accept liability for any inaccuracies or omissions. All the information is provided on an "as is" basis and without warranties, representations or conditions of any kind, either express or implied, and as such warranties, representation and conditions are hereby excluded to the maximum extent permitted by law
- The merits or suitability of any securities to any investor's particular situation should be independently
 determined by such investor. Any such determination should involve inter alia, an assessment of the
 legal, tax, accounting, regulatory, financial, credit and other related aspects of any securities

- No person is authorized to give any information or to make any representation not contained in and not consistent with these materials and, if given or made, such information or representation must not be relied upon as having been authorized by or on behalf of the Company
- These materials are not intended for publication or distribution to, or use by any person or entity in any jurisdiction or country where such distribution or use would be contrary to local law or regulation. The securities discussed in this presentation have not been and will not be registered under the U.S. Securities Act of 1933, as amended (the Securities Act) and may not be offered or sold except under an exemption from, or transaction not subject to, the registration requirements of the Securities Act. In particular, these materials are not intended for publication or distribution, except to certain persons in offshore transactions outside the United States in reliance on Regulation S under the Securities Act
- These materials contain information regarding the past performance of the Company and its subsidiaries. Such performance may not be representative of the entire performance of the Company and its subsidiaries. Past performance is neither a guide to future returns nor to the future performance of the Company and its subsidiaries
- These materials contain, or may be deemed to contain, forward-looking statements. By their nature, forward-looking statements involve risks and uncertainties because they relate to events and depend on circumstances that may or may not occur in the future. The future results of the Company may vary from the results expressed in, or implied by, the following forward looking statements, possibly to a material degree. Any investment in securities is subject to various risks, such risks should be carefully considered by prospective investors before they make any investment decisions. The directors disclaim any obligation to update their view of such risks and uncertainties or to publicly announce the result of any revision to the forward-looking statements made herein, except where it would be required to do so under applicable law



Agenda

1	Tabreed New Branding	4
2	Business Updates and Performance Highlights	6
3	Financial Results	11
4	Conclusion	16

Tabreed new branding



Our Brand

Our Purpose

To be an essential driver of progress for people, places, societies and environments around the world.

Why do we need a new brand now?

- To tell a story that is reflective of our new business trajectory
- To be united and guided by a single purpose as we deliver on our vision
- To clarify a role beyond industry and geography
- To show partnership by elevating the benefits of what we do The shift



Our identity



Our values



Progress

Moving forward, amplifying, impact



Driven



Partnership

Stronger together, inside and out





Dynamic



Performance

Solid commitments deliver greater achievements



Dedicated

Internal Brand Rollout

Communications plan

Phase 1 Brand Launch
Phase 2 Internal Brand

Phase 3 External Brand Rollout



Business Updates and Performance Highlights



Tabreed at a Glance

Financial Highlights: Q1 2021 vs. Q1 2020





Performance Highlights and Other Developments

Performance Highlights

- Total Revenue increased by 21.5%. Chilled Water revenue grew 22.3%
- EBITDA increased by 27.3% to AED 227m and EBITDA margins increased from 61% in Q1 2020 to 63% in Q1 2021
- Net Income increased by 4.0% to AED 86m
- Previously announced capacity guidance to add 120,000 RT over 2021 and 2022

Other Developments

- Completed acquisition of Saadiyat Island DC Cooling assets
- Announced establishing a district energy investment platform in Singapore with IFC that will invest in district cooling, trigeneration and cooling as a service offering with primary focus on India followed by other South-East Asian countries
- Published its first ESG report in March 2021
- Unveiled its all-new branding and corporate identity, ushering in an exciting new chapter in the story of one of the country's most promising companies

Tabreed at a Glance

One of the world's largest district cooling companies

plants in 5 countries



1.40m R7 delivered to clients

towers the size of Burj Khalifa

Environmentally responsible operations reducing green house gas emissions



2.26 billion kWh

annual reduction in energy consumption in the GCC through Tabreed's DC services in 2020



Enough energy to power 128,443

homes in the GCC every year



in the region

1.35 million tons

annual elimination of CO₂ emissions



The equivalent of removing 293,192

cars from our streets every year

Exclusive provider of DC services to several iconic projects





Cleveland Clinic

Abu Dhabi



Yas Mall



Dubai

Metro





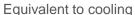
Sheikh Zayed **Grand Mosque**

Currently present in the UAE, Saudi Arabia, Qatar, Oman and Bahrain

Strong Regional presence

Largest publicly listed district cooling provider

Significant growth achieved in 2020 with potential for further expansion in new geographies





Etihad Towers





World Trade Ferrari World Center

Aldar HQ

Connected Capacity (kRT)

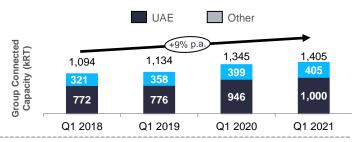
Consolidated	Q1 2020	Q2 2020	Q3 2020	Q4 2020	Q1 2021
UAE	875	876	882	928	928
Bahrain	32	32	32	32	32
Oman	32	32	32	32	33
Total Consolidated	940	940	947	992	993
Equity Accounted					
UAE	71	71	71	71	71
Qatar	224	224	224	230	230
KSA	110	110	110	110	110
Total Equity Accounted	406	406	406	411	411
Total	1,345	1,346	1,352	1,404	1,405

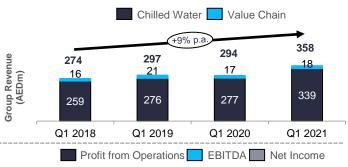
- Capacity guided for 2020 and 2021 was 75k RT
- Announced capacity guidance of 120k RT of organic growth to be added over 2021 and 2022 with an expected split between consolidated level and
 equity accounted joint ventures to be 80:20

Headline Performance

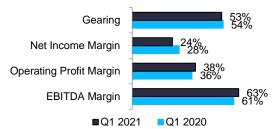
- Long-term contracts with credit worthy customers
- Providing over 1.40m RT of cooling across GCC grown at 9% CAGR since 2018
- Long term contracts (~25 years) mean over 90% of contracted capacity locked in for at least the next 10 years
- About 80% of revenues from wholly government owned and partially government owned entities
- Revenue growth from existing and new business
- Group revenue growing at 9% CAGR since 2018 driven by Chilled Water revenue growth of 9%
- Utility business model leads to steady increases in revenue and profitability from existing customers
- Added over 190k RT of capacity through acquisitions in 2020. These acquisitions have additional concession capacity
- 3 Solid financial performance
- Predictability in earnings driven by capacity charge
- Profit from operations growing at 12% CAGR since 2018
- EBITDA has grown 15% annually since 2018

- 4 Value to shareholders
- EBITDA margin of 63%
- Strong balance sheet
- Stable cash flow generation
- Dividend of 11.5 fils (cash + equity value), up from 10.5 fils in 2019









Financial Results



Income Statement

Consolidated Financials (AED m)	Q1 2021	Q1 2020	Variance	%
Revenue	358	294	63	21.5%
Chilled water revenue (95%)	339	277	62	22.3%
Value chain businesses (5%)	18	17	1	7.8%
Operating cost	(170)	(131)	(38)	29.3%
Gross Profit	188	163	25	<i>15.2%</i>
Gross profit margin	53%	55%		
Administrative and other expenses	(53)	(58)	5.0	(8.5)%
Profit from Operations	135	105	30	28.4%
Operating profit margin	38%	36%		
Net finance costs	(61)	(42)	(19)	44.8%
Share of results of associates and joint ventures	12	14	(2)	(11.8)%
Other gains and losses	(2)	1	(4)	
Income attributable to non-controlling interests	(5)	(1)	(3)	
Profit from discontinuing operations	7	6	1	25.8%
Net Income	86	82	3	4.0%
Net Income margin	24%	28%		
EBITDA	227	178	49	27.3%
EBITDA margin	63%	61%		

Key Observations

- Increase in revenue primarily driven by robust performance of Chilled Water business, offset to some extent due to underperformance of Value Chain business
- Chilled Water business growth driven by consolidation of Downtown DCP, Masdar and Saadiyat Island DC assets
- Administrative and other expenses reduction driven by savings in G&A
- EBITDA growth primarily driven by consolidation of acquisitions from 2020
- Higher finance cost due to new loans to fund acquisitions, partly offset by hedging and lower interest rates compared to last year
- Share of associates & JV down due to higher one-off gain in the previous year



Financial Position

Consolidated Financials (AED m)	Mar 31, 2021	Dec 31, 2020	Variance	%
Fixed Assets	8,269	8,011	259	3%
Intangibles	2,980	2,360	620	26%
Associates and Joint Ventures	387	358	29	8%
Accounts Receivable	964	899	66	7%
Cash and Short-Term Deposits	745	1,313	(568)	(43%)
Other Assets	45	42	3	7%
Assets Held for Sale	337	330	7	2%
Total Assets	13,728	13,313	415	3%
Equity and Reserves	5,853	5,875	(23)	0%
Debt	6,678	6,691	(12)	0%
Other Liabilities	1,197	747	450	60%
Total Liabilities and Equity	13,728	13,313	415	3%

Key Observations

- Increase in Fixed Assets represent additions of AED 215 million for Saadiyat Island DC assets
- Intangible Assets include customer contracts of AED 2,928 million related to Downtown DCP, Saadiyat Island and Masdar DC assets
- DSO's have remained consistent with the year end and the increase in receivables broadly reflects the growth of the business
- The majority of the receivables are due from 100% owned UAE Government entities and we anticipate full settlement in due course
- Movement of cash balances reflect partial payment for Saadiyat cooling concession

Cash Flow Statement


Consolidated Financials (AED m)	Q1 2021	Q1 2020	Variance	%
Profit from Operations	135	105	30	28%
Finance lease amortization	29	30	0	-1%
Depreciation and Amortization	63	43	20	46%
Working Capital and other adjustments	(58)	(128)	71	(55%)
Net cash flows from Operating Activities	169	49	120	243%
Capital expenditure incurred	(687)	(54)	(633)	1172%
Term Deposits	(50)	-	(50)	100%
Dividends and interest income received	7	3	4	133%
Net cash flows from Investing Activities	(730)	(51)	(679)	1331%
Debt servicing	(24)	2,494	(2,518)	100%
Dividend Paid	(21)	(0)	(20)	100%
Others	(13)	(14)	1	7%
Net cash flows from Financing Activities	(58)	2,480	(2,538)	102%
Net Movement in Cash and Cash Equivalents	(618)	2,479	(3,097)	(125%)
Cash and Cash Equivalents at the start of the period	1,313	227	1,086	NA
Cash and Cash Equivalents at the end of the period	695	2,705	(2,011)	(73%)

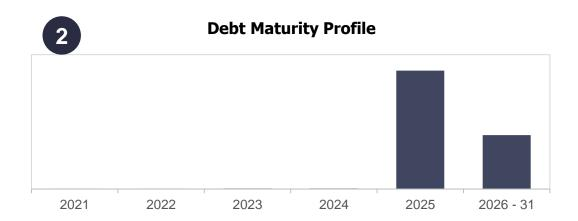
Key Observations

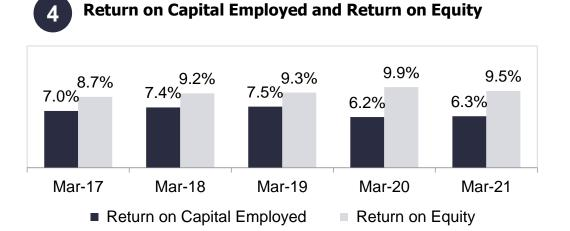
- Improved cash flow from operation primarily driven by consolidation of acquisitions, as well as a stabilization of our DSO's since the year end
- Capex relates to consolidation of Saadiyat Island DC assets, partially paid for in the quarter
- Tabreed maintains strong liquidity with significant closing cash balances at the end of the period and a revolving credit facility of AED 590 million unused during the period

Debt Portfolio and Return Ratios

Investment grade status reaffirmed by both Fitch and Moody's







Conclusion



Creating sustainable value for stakeholders

- Tabreed published its first ESG report in March 2021
- ESG is embedded in the Group's Business model, strategy and culture
- In 2020, Tabreed displaced over 1.35m metric tons of CO2 emissions, equivalent to removing 293,192 passenger vehicles off the road
- Despite a challenging year, Tabreed continued to make considerable progress on its business objectives whilst also ensuring the health and safety of its staff across all its operational sites with over 12.5 million man-hours without time lost to injury
- As part of its commitment to encouraging Emiratis to pursue careers in the private sector and empower local talent to flourish, Tabreed's Emiratization current rate stands at 41%, one of the highest rates for a private company in the UAE
- Tabreed maintains the highest standards of corporate governance and we conduct our business with integrity, accountability, and transparency

Commitment to SDGs













Key Highlights

Partner of choice across GCC for providing environmentally friendly cooling solutions



Resilient Business Model

- Operational track record of > 20 years
- A utility-like service considering the warm climate of the Middle East
- Long-term partnerships ensures better revenue and cashflow visibility
- The pass-through clauses in most of Tabreed's contracts limit its exposure to fluctuations in the cost of utilities



Capacity Growth

- One of the world's largest district cooling companies providing over 1.4m kRT of cooling across the GCC
- Added over 180k RT in 2020 through acquisition of Downtown DCP, Masdar and Saadiyat Island DC assets,
- All acquisitions have additional concession capacity to augment future growth
- Guided 120k RT of organic growth over 2021 and 2022



Robust Financial Performance

- Revenue and EBITDA growing at a 2016-2020 CAGR of 8% and 14%, respectively
- Consistent focus on increasing efficiency has resulted in margin enhancement to 56% in 2020 compared to 46% in 2016
- Committed to returning value to shareholders, maintained dividend payout



Resilient Business Model

- Established a district energy investment platform in Singapore with IFC that will invest in district cooling in India and other South East Asian countries
- Developing and connecting Masdar and Tabreed infrastructure to help increase operating synergies
- Energy Services established strategic partnership with ADCP to Promote Energy Conservation



Strong Cash Flow Visibility



Solid Corporate Governance

- Long-term partnerships with government-backed entities representing approximately 70% of consolidated chilled water revenue in 2020
- Focus on B2B contracts with businesses and government entities reducing counterparty credit and collection risk
- Cash flow predictability due to long term contracts
- Listed on the DFM with strong corporate governance driven by Mubadala and ENGIE board members
- Highly experienced management team driving operational excellence
- Part of DFM's UAE ESG Index, aimed to measure ESG best practices followed by UAE listed companies

Contact Us

Bijay Sharma

Churchgate Partners

Email: Tabreed@churchgatepartners.com

Richard Rose

Salik Malik

SVP, Finance

Head, Financial Planning & Analysis

Tel: +971 2 2020400 **Email**: IR@tabreed.ae

Tel: +971 2 2020397 Email: SMalik@tabreed.ae

