

National Central Cooling Co.

(DFM:TABREED)

Q3 2017 Earnings Presentation 8 November 2017

Disclaimer

- These materials have been prepared by and are the sole responsibility of the National Central Cooling Company PJSC, 'Tabreed' (the "Company"). These materials have been prepared solely for your information and for use at the call/presentation to be made on 8 November 2017. By attending the meeting/call where this presentation is made, or by reading the presentation slides, you agree to be bound by the following limitations
- These materials are confidential and may not be further distributed or passed on to any other person or published or reproduced, in whole or in part, by any medium or in any form for any purpose. The distribution of these materials in other jurisdictions may be restricted by law, and persons into whose possession this presentation comes should inform themselves about, and observe, any such restrictions
- These materials are for information purposes only and do not constitute a . memorandum prospectus, offering offering circular or or an offer to sell any securities and are not intended to provide the basis for any credit or any third party evaluation of any securities or any offering of them and should not be considered as a recommendation that any investor should subscribe for or purchase any securities. The information contained herein has not been verified by the Company. its advisers other person or anv and is subject to change without notice and past performance is not indicative of future results. The Company is under no obligation to update or keep current the information contained herein
- No person shall have any right of action (except in case of fraud) against the Company or any other person in relation to the accuracy or completeness of the information contained herein. Whilst the Company has taken all reasonable steps to ensure the accuracy of all information, the Company cannot accept liability for any inaccuracies or omissions. All the information is provided on an "as is" basis and without warranties, representations or conditions of any kind, either express or implied, and as such warranties, representation and conditions are hereby excluded to the maximum extent permitted by law

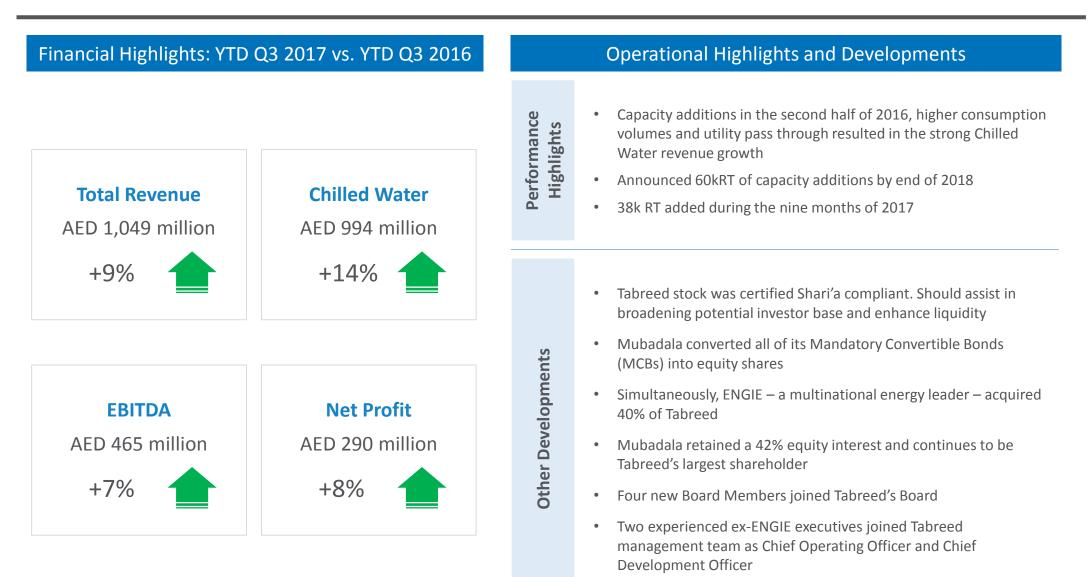
- The merits or suitability of any securities to any investor's particular situation should be independently determined by such investor. Any such determination should involve inter alia, an assessment of the legal, tax, accounting, regulatory, financial, credit and other related aspects of any securities
- No person is authorized to give any information or to make any representation not contained in and not consistent with these materials and, if given or made, such information or representation must not be relied upon as having been authorized by or on behalf of the Company
- These materials are not intended for publication or distribution to, or use by any person or entity in any jurisdiction or country where such distribution or use would be contrary to local law or regulation. The securities discussed in this presentation have not been and will not be registered under the U.S. Securities Act of 1933, as amended (the Securities Act) and may not be offered or sold except under an exemption from, or transaction not subject to, the registration requirements of the Securities Act. In particular, these materials are not intended for publication or distribution, except to certain persons in offshore transactions outside the United States in reliance on Regulation S under the Securities Act
- These materials contain information regarding the past performance of the Company and its subsidiaries. Such performance may not be representative of the entire performance of the Company and its subsidiaries. Past performance is neither a guide to future returns nor to the future performance of the Company and its subsidiaries
- These materials contain, or may be deemed to contain, forward-looking statements. By their nature, forward- looking statements involve risks and uncertainties because they relate to events and depend on circumstances that may or may not occur in the future. The future results of the Company may vary from the results expressed in, or implied by, the following forward looking statements, possibly to a material degree. Any investment in securities is subject to various risks, such risks should be carefully considered by prospective investors before they make any investment decisions. The directors disclaim any obligation to update their view of such risks and uncertainties or to publicly announce the result of any revision to the forward-looking statements made herein, except where it would be required to do so under applicable law



Agenda

- **A** | Introduction and Performance Highlights
- B | Financial Results
- C | Key Takeaways

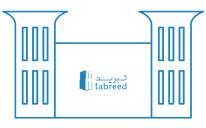
Continued strong performance



Tabreed at a glance

One of the world's largest district cooling companies









Equivalent to cooling

108 towers the size of Burj Khalifa

Environmentally responsible operations reducing green house gas emissions



1.4 billion kWh

annual reduction in energy consumption in the GCC through Tabreed's DC services in 2016



Enough energy to power 48,000 homes in the UAE every year



713,000 tons annual elimination of CO₂ emissions



cars from our streets every year

Serving iconic projects across the region



Cleveland Clinic Abu Dhabi



Dubai Parks and Resorts



Dubai Metro



Sheikh Zayed Grand Mosque



Etihad Towers

Jabal Omar Project

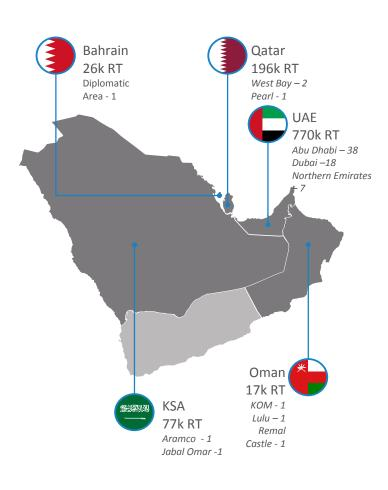
The only listed DC company and operating across the region...

72 Plants

5 GCC Countries

Approaching 1.1m tons of cooling

- Only listed DC company in GCC markets
- Uniform utility infrastructure model implemented across GCC
- Long term contracts underpinning stability of earnings and returns for shareholders



National Central Cooling Company and its UAE investments

- 59 consolidated plants, 4 held through associates and joint ventures
- Plants in 6 emirates of the UAE Abu Dhabi, Dubai, Ajman, RAK, Sharjah and Fujairah
- 770 kRT delivered to clients including some of UAE's most prominent landmarks

Landmark Projects: Dubai Metro, Dubai Parks and Resorts, Sheikh Zayed Grand Mosque, Yas Island, Al Maryah Island

Qatar District Cooling Company (Tabreed 44%)

- Joint Venture with United Development Company
- Owns and operates the world's largest DC plant on The Pearl with connected capacity of 130 kRT and installed capacity of 109 kRT
- Also owns and operates 2 DC plants and a concession in Qatar's West Bay (87 kRT) Landmark Projects: The Pearl – Qatar, West Bay

Saudi Tabreed District Cooling Company (Tabreed 25%)

- Partnership with ACWA Holding and others
- Owns and operates first significant DC plant in KSA Saudi Aramco (32 kRT)
- Also owns and operates a DC plant in the Holy City of Mecca for Jabal Omar Development Co. (45 kRT)
- Operates the DC plant servicing the landmark King Abdulla Financial District (KAFD) development (50 kRT) Landmark Projects: Saudi Aramco, Jabal Omar Development

Bahrain District Cooling Company (Tabreed 90%)

- Owns and operates 1 DC plant (26 kRT)
- Plant runs using sea water to provide cooling to the most prestigious developments in Bahrain Landmark Projects: Reef Island, Financial Harbour, World Trade Centre

Tabreed Oman (Tabreed 60%)

- A partnership between Tabreed and prominent Omani pension funds
- Owns and operates 3 plants serving Knowledge Oasis Muscat, Oman Avenues Mall and Remal Castle (added during Q2 2017)

Landmark Projects: Knowledge Oasis Muscat and Oman Avenues Mall

... With a total connected capacity of about 1.1m RT

Tabreed previously announced 60kRT of capacity additions across the GCC by end of 2018...

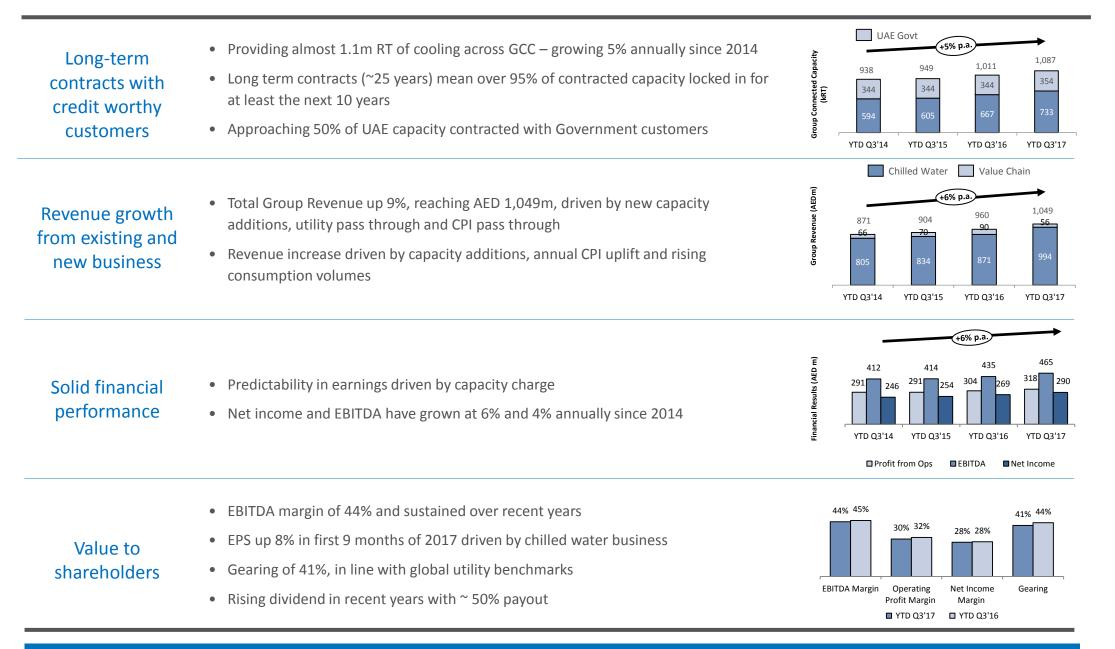
Consolidated	Q3 2016	Q4 2016	Q1 2017	Q2 2017	Q3 2017
UAE	635.9	657.4	661.4	666.8	667.8
Bahrain	22.3	23.1	23.1	26.1	26.1
Oman	13.4	13.8	13.8	16.2	17.4
Total Consolidated	671.6	694.3	698.3	709.1	711.3
Equity Accounted	Q3 2016	Q4 2016	Q1 2017	Q2 2017	Q3 2017
UAE	88.7	89.2	101.5	102.7	102.7
Qatar	185.4	188.2	192.0	196.0	196.0
KSA	65.8	76.7	76.7	76.7	76.7
Total Equity Accounted	339.9	354.1	370.2	375.3	375.3
Total	1,011.5	1,048.4	1,068.4	1,084.5	1,086.6

 Total
 1,011.5
 1,048.4
 1,068.4
 1,084.5
 1,086.6

 Target up to 2018: 60k RT Added till YTD Q3 2017: 38k RT

Of this 38kRT of new capacity already added in YTD Q3 2017

Headline Performance



Stable utility infrastructure business with strong cash flows that continues to deliver earnings and dividend growth



Agenda

- A | Introduction and Performance Highlights
- **B** | Financial Results
- C | Key Takeaways

Financial Highlights

Income Statement

Consolidated Financials (AED m)	YTD Q3'17	YTD Q3'16	Variance	%
Revenue	1,049	960	89	+9%
Chilled water revenue (95%)	994	871	123	+14%
Value chain businesses (5%)	56	90	(34)	-38%
Operating cost	(590)	(519)	(71)	+14%
Gross Profit	459	442	18	+4%
Gross profit margin	44%	46%		
Administrative and other expenses	(141)	(138)	(3)	+2%
Profit from Operations	318	304	15	+5%
Operating profit margin	30%	32%		
Net finance costs	(122)	(115)	(6)	+6%
Other gains and losses	1	5	(3)	-68%
Share of results of associates and joint ventures	91	80	11	+14%
Income attributable to non-controlling interests	1	(4)	5	+128%
Net Profit	290	269	21	+8%
Net profit margin	28%	28%		
EBITDA	465	435	30	+7%
EBITDA margin	44%	45%		

Key Observations

- Revenue growth of 9% driven by Chilled Water capacity additions, consumption volume growth and utility pass through
- Gross margins impacted by higher share of consumption revenues in total revenues
- Higher finance costs primarily reflect increase in EIBOR rates
- Associates and JVs continue to perform well with a 14% increase in share of results

Stable utility infrastructure business model enables consistent YTD performance with ~44% EBITDA margins

Financial Highlights Financial Position

Consolidated Financials (AED m)	Sep 30, 2017	Dec 31, 2016	Variance	%
Fixed Assets	6,903	6,977	(73)	-1%
Investments in associates and JVs	791	826	(35)	-4%
Accounts Receivable	587	409	178	+43%
Cash and Short Term Deposits	389	390	(1)	-0%
Other Assets	61	60	1	+2%
Total Assets	8,732	8,661	70	+1%
Equity and Reserves	4,670	2,666	2,005	+75%
Convertible bonds - equity component	0	1,773	(1,773)	-100%
Debt	3,291	3,424	(133)	-4%
Other Liabilities	770	799	(29)	-4%
Total Liabilities and Equity	8,732	8,661	70	+1%

Key Observations

- Increase in accounts receivables primarily due to short term timing delays in customer collection and business seasonality
- Mandatory Convertible Bonds (MCBs) converted into equity shares
- Lower Debt primarily due to MCBs conversion and repayments

Balance sheet continues to show strength and positions Tabreed to capitalize on future growth opportunities

Financial Highlights

Cash flow Statement

Consolidated Financials (AED m)	YTD Q3'17	YTD Q3'16	Variance	%
Profit from Operations	318	304	15	+5%
Finance lease amortization	42	37	5	+14%
Depreciation	104	94	10	+11%
Working Capital and Other adjustments	(98)	(108)	10	-9%
Net cash flows from Operating Activities	366	327	39	+12%
Capital expenditure incurred	(196)	(148)	(47)	+32%
Investments in JVs	-	(92)	92	-100%
Dividends and interest income received	118	47	71	+153%
Proceeds from land sale in Oman	-	11	(11)	-100%
Net cash flows from Investing Activities	(77)	(182)	105	-58%
Loans drawn down and principal repayments (net)	58	223	(165)	-74%
Interest payments	(107)	(92)	(15)	+16%
MCB cash coupon paid	(43)	(65)	22	-33%
Others	(198)	(172)	(26)	+15%
Net cash flows from Financing Activities	(290)	(105)	(185)	+176%
Net Movement in Cash and Cash Equivalents	(1)	40	(41)	-102%
Cash and Cash Equivalents at the start of the period	390	193	197	+102%
Cash and Cash Equivalents at 30 September	389	234	156	+67%

• Operating cash generation remains strong due to higher profitability

Key Observations

- Capital expenditure included AED 100m paid to ICT for the acquisition of Nation Towers plant
- Higher interest payments due to increase in EIBOR rates
- Healthy cash balance of AED 389m at the end of Q3 2017

Debt portfolio

- Tabreed's current gearing is 41% (debt: debt + equity), in line with global utility peers
- 95% of debt is denominated in AED, with the balance in USD and OMR, in line with cash flow generation profile
- Majority of the debt is floating rate with 73% of total debt hedged into fixed rates

Debt position as at 30th September 2017

Borrower	Туре	Drawn Amount (AED m)	Undrawn Amount (AED m)	Currency	Interest	Hedging (%)	Maturity
Tabreed	Term loan	1,680	-	AED	EIBOR + margin	98	2021
Tabreed	Revolver	58	392	AED	EIBOR + margin	-	2021
Tabreed	Islamic Financing	1,220	293	AED	EIBOR + margin	50	2027
Dubai Parks SPV	Project Finance	183	10	AED	EIBOR + margin	61	2032
ICT SPV	Project Finance	77	-	AED	EIBOR + margin	75	2031
Bahrain DC Company	Term loan	120	-	USD	LIBOR + margin	-	2019
Tabreed Oman	Term loan	65	9	OMR	Fixed margin	100	2024
Total debt		3,403	704			73%	



Agenda

- A | Introduction and Performance Highlights
- B | Financial Results
- C | Key Takeaways

Unique GCC-wide infrastructure assets company

Why District Cooling?	 District Cooling is a critical part of the growing GCC infrastructure District Cooling is 50% more efficient in consuming electricity than conventional cooling reducing energy consumption, carbon footprint, and state subsidies while also being 16% cheaper for the customer
Why Tabreed?	 One of the largest district cooling companies in the world with experienced management team 19 year track record of excellent operational performance, on-time delivery of projects and expertise in financing DC assets Relationships with Government and key real estate developers across the region A strong shareholder base with Mubadala and ENGIE providing support to operations and growth Shari'a complaint status to Tabreed stock could potentially enhance liquidity and shareholder base
Robust Financial Results	 Sustainable, stable and predictable results, low operating risk business model with strong margins Double digit growth in EBITDA and Net Income since 2012, driven by capacity additions and CPI pass through Stable utility infrastructure business model enables consistent YTD performance with ~44% EBITDA margins
Seeking and investing in opportunities across GCC	 Focus on stable Chilled Water leading to enhanced value from existing plants and increasing operational efficiencies Seeking and investing in organic and inorganic projects across the GCC De-risking projects by using "take or pay" fixed date contracts and ring-fenced project financing
Track record of delivering capacity growth	 149RT capacity added since YTD Q3 2014 60kRT of signed up capacity additions expected by the end of 2018, 38kRT delivered in first 9 months of 2017 Regional footprint allows access to varied growth opportunities Operational track record, customer relationships and financial strength to benefit from growth in the region

Contact us



Saket Somani Churchgate Partners

Tel: +971 4 3132432 **Email**: Tabreed@churchgatepartners.com

Richard Rose	Rachel Emmett	Leila Al Marashi
VP – Finance	Sr. Manager – Treasury & IR	VP – Corporate Communications
Tel : +971 2 2020400	Tel : +971 2 2020433	Tel : +971 2 2020399
Email : IR@tabreed.ae	Email : remmett@tabreed.ae	Email : LAlmarashi@tabreed.ae

Management looks forward to engaging with shareholders and investors at the following events

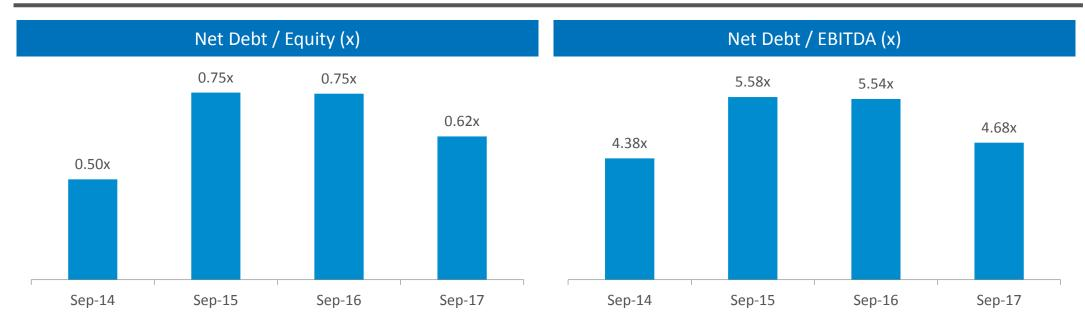
EFG MENA & Frontier Conference, London	8 – 9 November 2017
BAML MENA Conference, Dubai	16 November 2017
Year end earnings call	End of January 2018
HSBC MENA, Turkey and LATAM Equity Forum 2018, Dubai	28 February – 1 March 2018



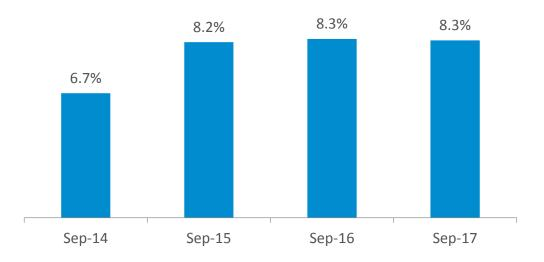
Conversion of MCBs and strategic investment from ENGIE

The transaction	 Mubadala became the majority shareholder of Tabreed in 2011 after the recapitalization, investing AED 3.1bn in the company Tabreed has successfully completed its turn around into a profitable utility infrastructure business and is now well positioned for future growth All MCBs issued to Mubadala were converted into 1,977m shares on 16 August 2017 taking total shares outstanding to 2,715m ENGIE acquired 1,086m shares or 40% of Tabreed from Mubadala value of AED 2.62 per share
Who is ENGIE?	 ENGIE is a global energy leader with over \$40 billion market cap, over 155,000 employees and operations in 70 countries Headquartered in Paris, ENGIE key business ventures are in power, natural gas and energy services (including district cooling). They have a strong footprint in the region with over 30GW of electricity assets alone ENGIE is already a leader in district energy with operations in Europe and South East Asia
How it benefits Tabreed?	 Tabreed gains a global industry player as a key long term strategic shareholder Mubadala has reiterated its commitment to the company and remains the majority shareholder Conversion of MCBs leads to over AED 160m of cash flows savings by 2019 and a simplified capital structure Tabreed aims to leverage ENGIE's global business development and operations expertise to further accelerate growth and development
Free cash flow upside post conversion	 Tabreed has been reporting all numbers on a fully diluted basis (such as EPS) and paying dividend on the fully diluted shares After an early conversion, annual MCB coupon of AED 86m would not be paid post conversion and represents 3 fils per share of cash flows savings Last coupon was paid in July for Q2 2017

Improved leverage and return ratios



Return on Equity (%)



Return on Capital Employed (%)

